





Silvester M. Kututa

BA Econ, MSc Shipping (Sweden), FICS (London)

MD/CEO
Express Shipping & Logistics EA Ltd, Group
(Kenya, Tanzania, Uganda)



POWERING OUR CUSTOMERS TO MARKET LEADERSHIP





Main Drivers of Bulk Freight Rates

Because sea transport is part of intermodalism






Summary of our Discussion Today



 Express Shipping, Group in East Africa



 Factors driving the cost of shipping globally



 Express Chartering & Shipping Limited - Tanzania



 Factors driving the cost of dry bulk shipping in East Africa



 Performance of the Global shipping industry-Baltic Index



Conclusions and discussion





Express Shipping, Group in East Africa

An intermodal Company



ESL Global Standards



Institute of Chartered Shipbrokers (London)



Baltic of and International Maritime Council (Copenhagen)



The Federation of National Associations of Ship Brokers & Agents (FONASBA)(London)



Project Cargo Network (London)





Express Shipping & Logistics (EA) LtdGroup in East Africa









MISSION

Is to:

Deliver <u>Distinctive Service</u> that <u>Powers our</u> <u>Customers</u> to Market Leadership.







VISION



To be a leading, global brand in shipping, and supply chain management





PASSION ENTREPRENEURSHIP PROFESSIONALISM LEADERSHIP EXCELLENCE

Globally recognized achievers, international awards, +30 years of experience in ships agency, chartering and supply chain management



<u>م</u> م کرو



24/7Port Operations

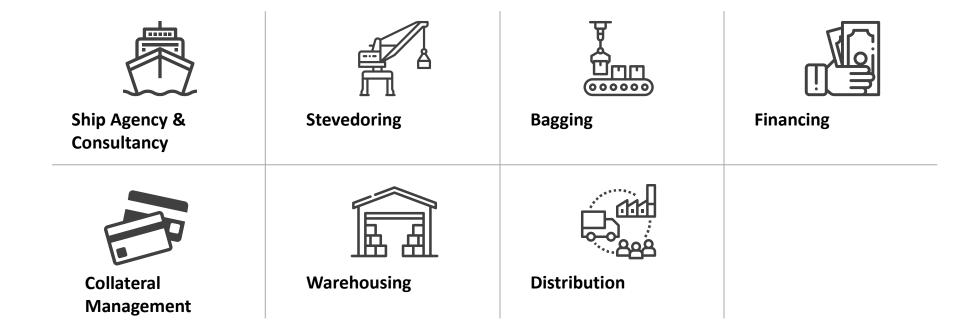
Global Connections +9

Borders Served in Eastern Africa





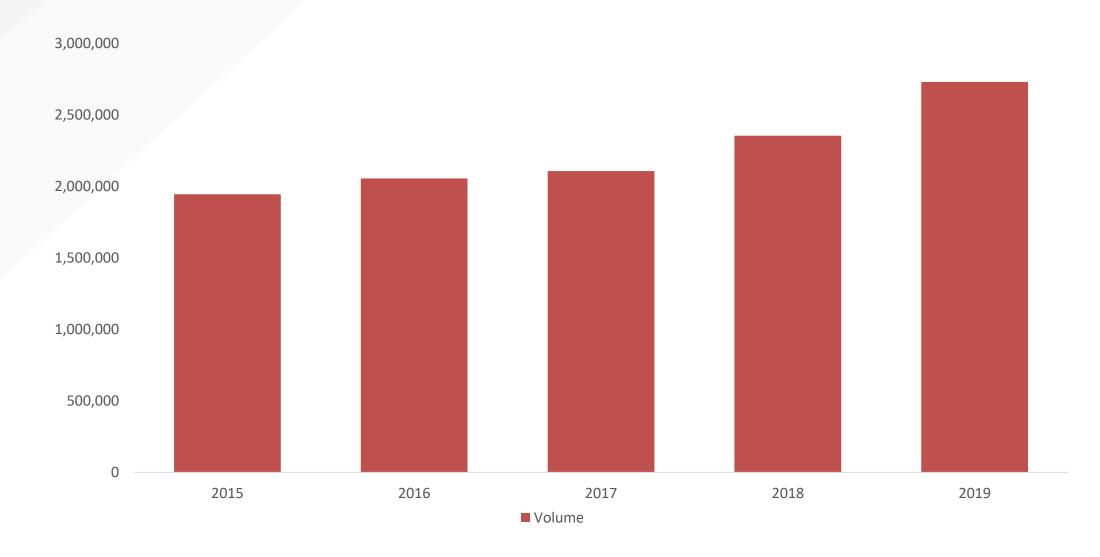
What we do across East Africa







Our Cargo Volumes East Africa

















Main Cargo

- ClinkerGypsum
- Petcoke
 Project
- Fertiliser Cargo
- Containers
 Grain
- BreakBulk
 Crude Palm

Oil

- Bauxite
- Oil & Gas Slag
- Coal























Express Chartering & Shipping Limited

- Tanzania









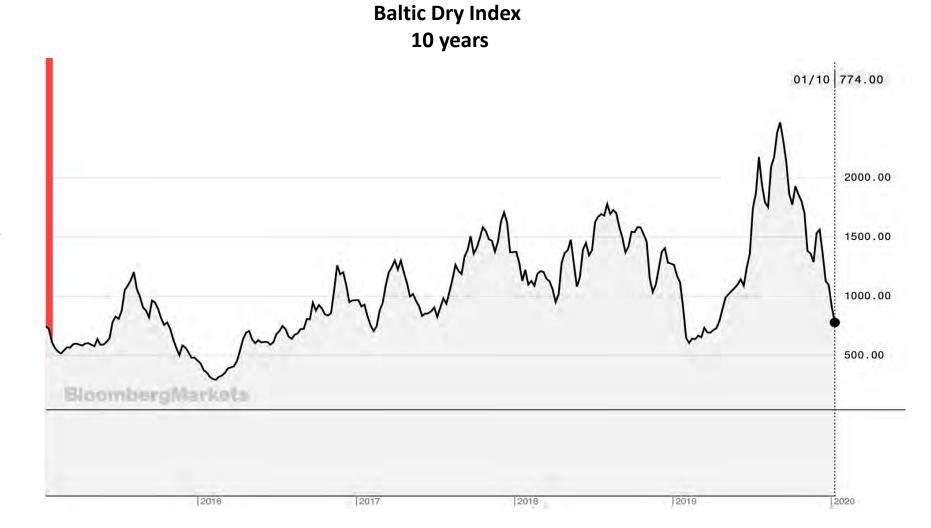
Performance of the Global shipping industry

The Baltic Index example





Performance of the Global shipping industry



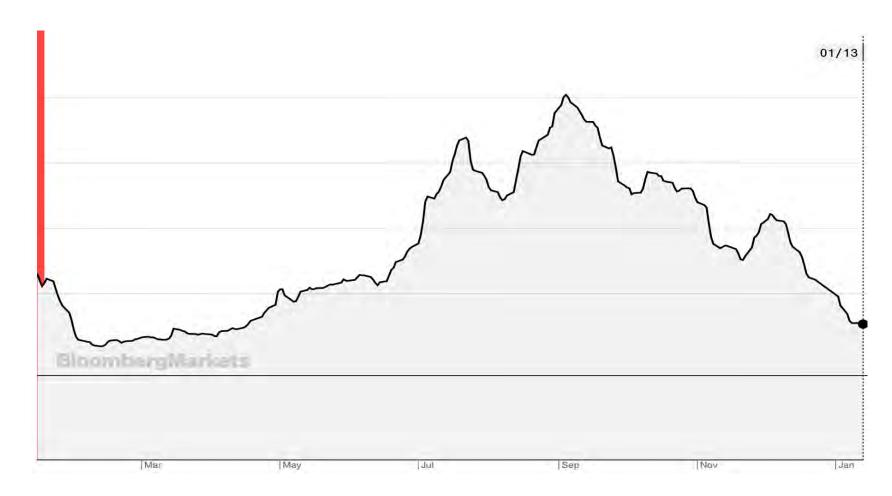
Source: Bloomberg





Baltic Dry Index 1 year

Performance of the Global shipping industry



Source: Bloomberg





Global factors driving the cost of shipping





Global factors driving the cost of shipping

1. IMO 2020:



- 1. Beginning Jan 2020
- 2. MDG goal: reduce GHG by ships
- 3. <0.5% sulphur (LSD) in fuel>>>\$\$
- 4. LNG>>>>\$\$\$
- 5. Scrubbers>>>>+/- 40days in shipyards, mostly in China

IMPACT

- A. Container trades>>>compliance levy per TEU
- B. Cold ironing in ports
- C. Bunker compliance & availability
- D. Heavy port state penalties on non-compliant ships





Other global factors driving the cost of shipping

- Port congestion
- Global economy
- Geopolitics>>>US-Iran, US-China >>>\$1pmt insurance in the gulf
- Culture Chinese new year
- Government regulations
- Attention on environmental matters
- Rising protectionism and inward-looking policies
- Benefits and risks of digitalization





Factors Driving The Cost of Shipping in East Africa





Factors Driving The Cost of Shipping in East Africa

- Global factors (previous slides)
- Port berthing delays
 - Bureaucracy
 - Berth availability
 - Congestion in peak periods
 - Port infrastructure (and inland networks)
 - Port productivity>>voyage estimates
 - High port tariffs
- Ballast voyages
- Recurrent Piracy threats





CONCLUSIONS AND Q&A

- Our freight costs are quite expensive, due to port ineficiencies, facilities and low economies of scale
- 2 Expect increased global regulation>>>>>VGM, IMO 2020......
- 3 Everyone in the value chain will play a role>>>>ship owners>>>>ports>>>>shippers...........

A close follow-up of global shipping trends will help logistics companies, shippers and governments make better decisions





THANK YOU

You can also Follow Us On







@express EA

<u>LinkedIn</u>