

Alternative Maritime Power Systems

Daiel Hoffmans, International Sales Manager



1

7

Onshore Power Supply & Charging Systems

Reduction of Emissions in Ports



The emissions caused in the port area are a growing problem due to the increasing capacities of the ports.



The onshore power supply units will replace the diesel-powered vessel generators to a large extent.

The implementation of emission limit values and environmental specifications in general expedite this development.

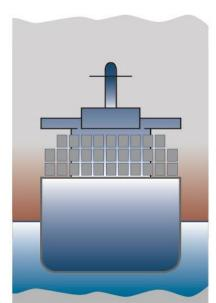
_____ stemmann.com



Onshore Power Supply & Charging Systems

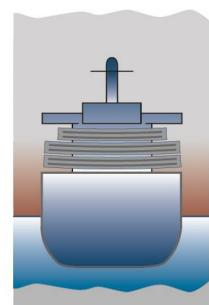
Various Solutions for...

Container Vessels



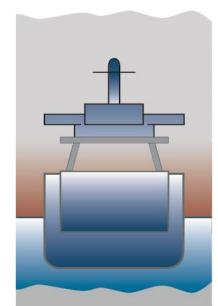
Onshore Power
Supply via
Cable Reel
Container System

Cruise Liner



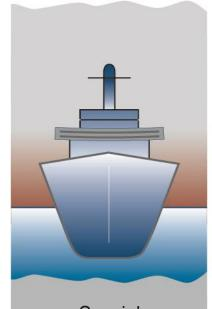
Onshore Power
Supply via
Cable Reel / Mobile
Carrier System

Electrical Ferries



Quick Charging Connection via Pantograph System

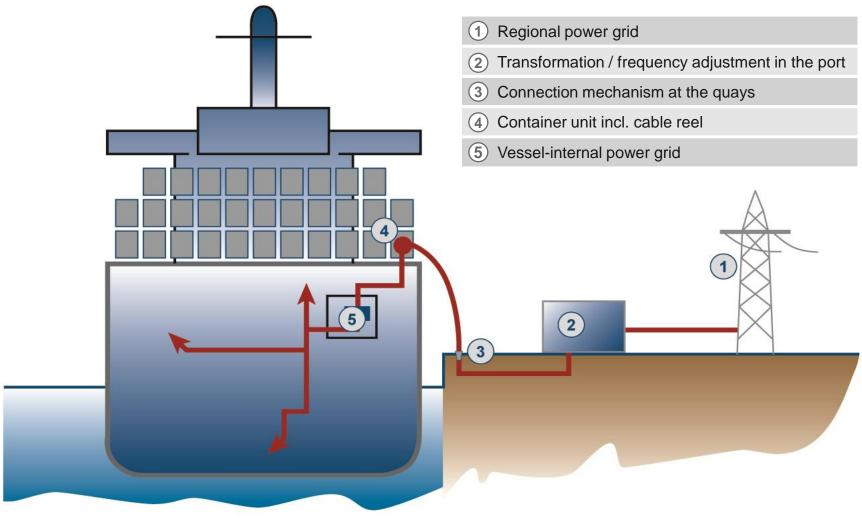
Yachts



Special
Applications
via Cable Reel
System



Onshore Power Supply via Cable Reel Container Systems





Onshore Power Supply via Cable Reel Container Systems





Onshore Power Supply via Cable Reel Container Systems




The feed of the onshore power supply for container vessels is realised for example by the installation of a 40 ft. HC-container in the bottom storage row.

The system consists of a spiral cable reel with slip ring assembly and fibre optic rotary connector incl. the drives for the reel and the extension system of the roller conveyer.



Onshore Power Supply via Cable Reel Container Systems





Onshore Power Supply via Cable Reel / Mobile Socket System

Onshore System

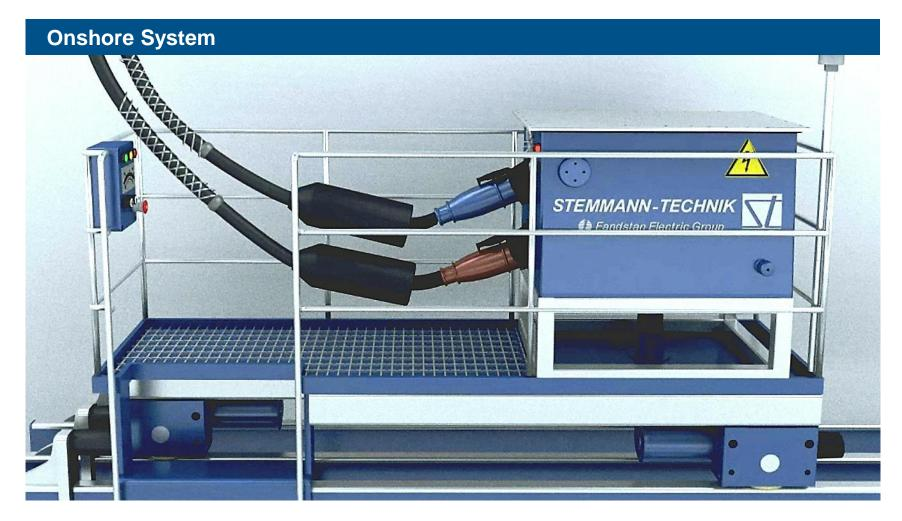
Combination of HC-container installation on board and mobile socket installation onshore.

Flexible mounting hights depending on the local conditions.

Flexible traveling lenghts depending on the local conditions.



Onshore Power Supply via Mobile Socket Systems





Container System Advantages



HC-container installation in the bottom storage row requires no special housing installation on board.

Installation/cable pay-off on port- or starboard side possible.

Constant tension on cable by torque motor.

Excess tension-coupling for protection from damage to the machanical parts.

The operation is effected by means of a radio remote control.

Decades of experience in the construction and manufacturing of cable reels.



Onshore Power Supply via Mobile Carrier Systems






Vehicle in Action





History of the "SAMP Hamburg Altona Project"

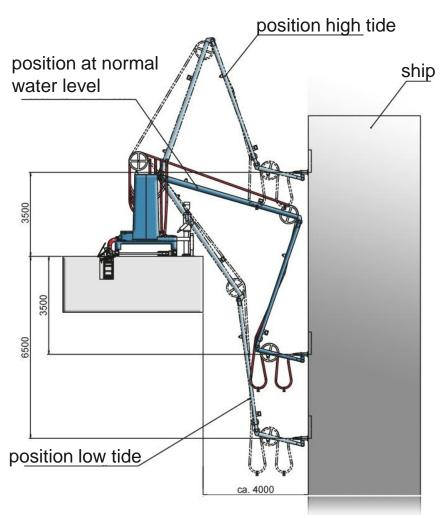




7

Onshore Power Supply for Cruise Liner

The Requirements



High tide, height difference hatch/quay: 3.5 m

Low tide, height difference hatch/quay: 6.5 m

Travel distance parallel to quay wall: 300 m

Distance between ship and quay wall: 4 m

Distance between SAMP-System and quay wall: **approx. 2.5 m**

Distance between hatch and socket: **approx. 3.5 m**


Hatch dimensions (h x w): 1.2 x 0.8 m

Transmittable voltage: 12 MVA

7

Onshore Power Supply for Cruise Liner


Port Side / Cable Duct / Energy Chain








Transfer Vehicle / Cover Lifting Device with Cable Guideway








Telescopic Plug Holder System






Control Panel




$\int \!\! L$

Onshore Power Supply for Cruise Liner









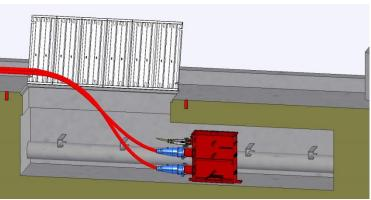














Quick Charging Connection via Pantograph Systems





Quick Charging Connection via Pantograph Systems

System especially for ferries that cover short distances

120 cars / 360 passengers

Fully recharge in 10 minutes

Passenger service since 2015

400 kW to cruise at 10 knots

Replacement of 2,000-hp diesel engine

Saving 264,000 gallons of fuel/year

Saving nearly 3,000 tons of CO₂/year

Powered by 800 kW battery






Pantograph System (planning phase)

low tide



high tide





Quick Charging Connection via Pantograph Systems


System especially for ferries that cover short distances

Fully automated

Connecting/disconnecting time only 7 seconds

Compensates the ferry movement while docking

System secured into attractive housing

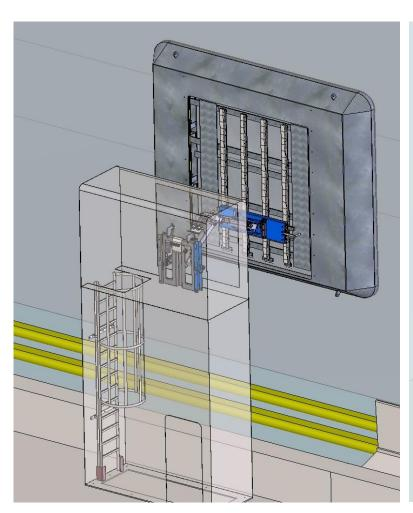


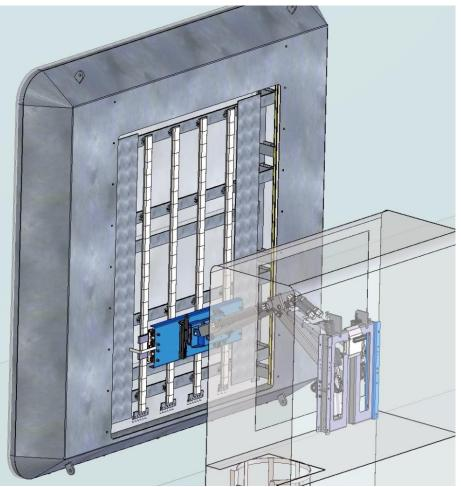


7

Electrical Ferry

Pantograph System (planning phase)





Electrical Ferry


Pantograph System (real situation)







Onshore Power Supply for RoRo Vessel or Offshore Vessel





Thank You for Your Attention

Stemmann-Technik GmbH Headquarter

Niedersachsenstraße 2 48465 Schüttorf | Germany

Phone: +49 5923 81 – 0 Fax: +49 5923 81 – 100

info@stemmann.de www.stemmann.de

