MARPORT

MARPORT **GATE OF THE CITY** Mr. Fatih YILMAZKARASU

Trade and Customer Relations, Director Being a Hub Port In the Black Sea Region

BLACK SEA PORTS AND Shipping 2021

ARKAS

www.marport.com.tr



(g+)



Life is a Journey


Our Roots



Marport Terminal Operators S.A. was founded by the joint venture of Arkas Holding and TIL (Terminal Investment Limited) in 2001 as a result of continuously increasing container volumes to Turkey and the need of improving yard and berth capacity.

As two companies connected to the sea with passion, we have the vision to reflect this passion in all our works. With the ships we own and the ports we operate, we aim to connect the world. We trust the sea, our ports, our partnerships and our excellent team.






Terminal Investment Limited





PORT OF AMBARLI LET'S MEET WHERE THE CONTINENTS MEET







ARPORT







ABOUT MARPORT We are your partner



HISTORICAL DEVELOPMENT

....... 00000 00000 0 0 0 000 00000 0 0000

000 0000 0000 0000 0000

...............

............

.

000000000

........

0000000

....... 0000000

000000

0000000 00000 000 000

.

1996

. .

0000

.

000000

.... 000

.............

. **.** 0000000000000000

.......

000

Armaport Terminal in Ambarlı is acquired by imar and TIL. Marport is founded.

....

....

0000

. . .

00

0.0

....

0.0

000

.....

......

.........

000 00

............



........

......

...

.........

.

.........

........

.

.

.

.

000000000

000000000

.


00000000

.....

....

.....

000



2003

Container Terminal Operations. Limar begins operations at Ambarlı.

............

2001

Soyak Port in Ambarli is acquired by Marport and incorporated into capacity as Marport West Terminal.



Marport introduced its 9.000 m2 Non-Bonded Land Terminal with a custom design RMG for 24/7 non-stop service.

.........

........

......

000

. . . . 0000

.

.

.

.

000000 0000

000

. . . .

000

.

.

area covers 67.000 square meters and is currently ready for any potential capacity extension plan.



 \bigcirc

.

.

.

........

.

.......

.

2017

0.0

.

0000

0.0

Marport acquired the

non-bonded area

previously owned by

TOTAL OIL Turkey. The

2015

.......

.........

.........

.........

..........

........

.

.

...........

............

.

.

..........

...........

.

000

000

0000

....

000

....

....

....

0000

000

000

0.0

0 0

0.0

000

.

00000000 00000000000

2008

Limak Terminal is acquired by Marport enabling the merger of West and Main Terminals of Marport.

Marport completed its «North Terminal» project, which consisted of the integration of a 55.000 m2 container storage area and an additional 300.000 TEU container capacity

000

...................

.

.

.

00000

....

....

.

0000

....

0000

... . . .

....

....

. . .

000

. . . .

•

000

....

0000 0

0000

0000

.

00000

.

000

•

000

00000

....

....

....

0.0

0.0

....

•

0000

. . .

0.0

2018

00 00000 00

.

...............

.............



00000 0000000 0000 00 00000

....

.....

....

00

0.0

. .

0.0

0.0

000

....

....

....

- 0

..........

0.0

. .

0 0

....

....

....

.





Terminal Specifications Marport in Numbers

Terminal Details

Quay Length

Min – Max Draft

Total Yard Area

Ground Slots

Annual Throughput Capacity 2.300.000 TEU

Reefer Capacity

Bonded Warehouse

1.605 meters

9 - 16 meters

530.000 sqm

6.415 TEU

1.180 plugs

6.036 sqm





Terminal Specifications Marport in Numbers

Equipment Park

Ship to Shore Gan

Mobile Harbour C


Rubber Tyred Gant

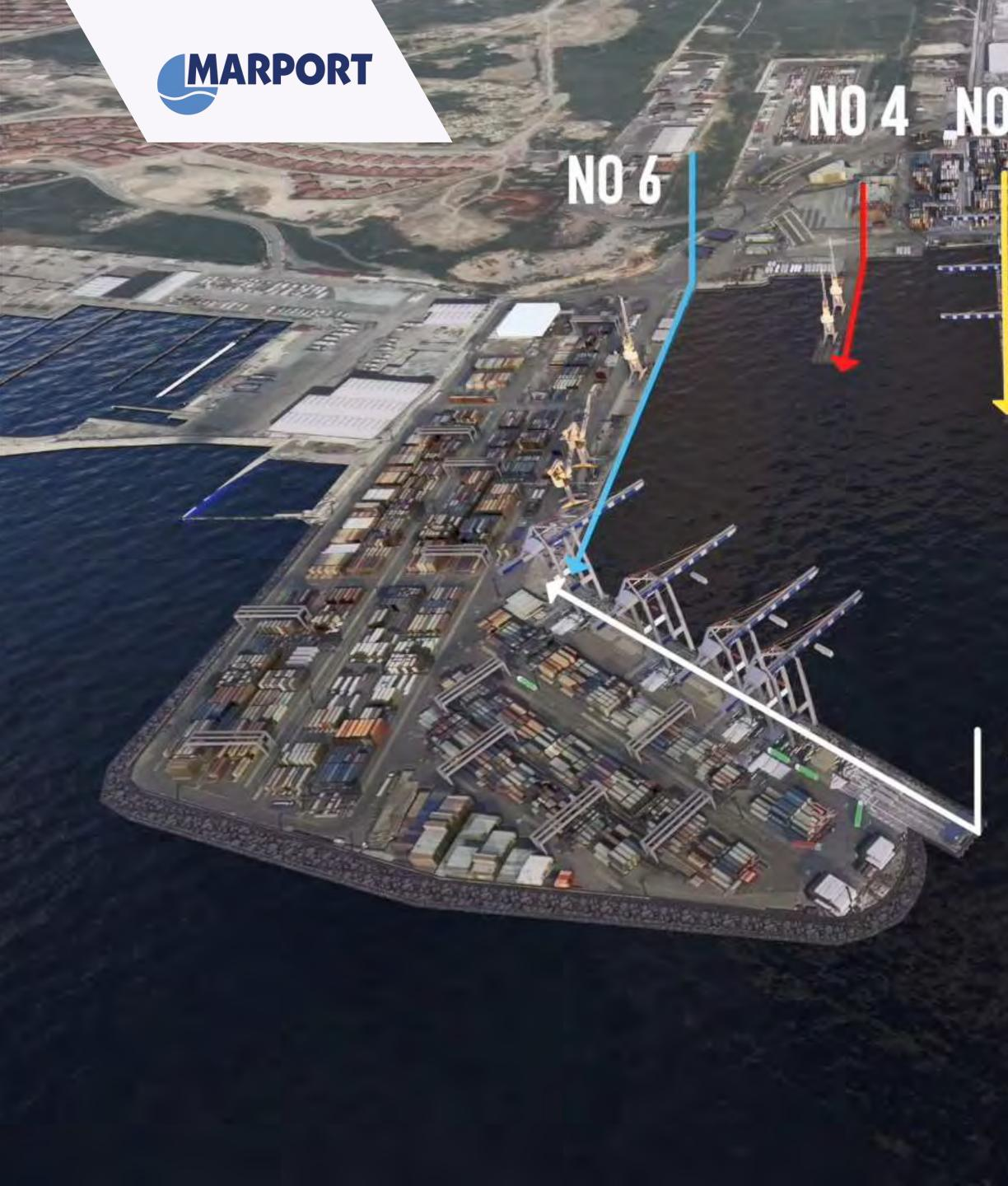
Container Reach S

Terminal Towing T

try	10
rane	5
try	41
Stacker	10
Fruck	102







NO 7

	/	0	4	3	T
Berth Length	360+30	400	190	300	355
Alw. Vessel Length	400	216	160	270	300
Minimum Depth	15	10.5	9	11.5	13.
Maximum Depth	16	11.5	9.5	14.5	14.
Maximum Draft	14.5	10	8.5	11	13

Terminal Specifications Berth Overview







Berth Length	360+30
Alw. Vessel Length	400
Minimum Depth	15
Maximum Depth	16
Maximum Draft	14.5

BERTH





Terminal Berth Overview Specifications

BER



Berth Length	400
Alw. Vessel Length	216
Minimum Depth	10.5
Maximum Depth	11.5
Maximum Draft	10







Berth Length	300
Alw. Vessel Length	270
Minimum Depth	11.5
Maximum Depth	14.5
Maximum Draft	11





BERTH

Berth Length	190
Alw. Vessel Length	160
Minimum Depth	9
Maximum Depth	9.5
Maximum Draft	8.5





	Ļ	

Berth Length	35
Alw. Vessel Length	30
Minimum Depth	13
Maximum Depth	14
Maximum Draft	1





RECENT DEVELOPMENTS Expansion Project





RECENT DEVELOPMENTS Acquisition of TOTAL Yard

TOTAL YARD 67.000sqm



Marport in Numbers 2021

with the help of 1.344 experienced workforce




1.466 vessels berthed in 2020

Largest Vessel was;

MSC TINA, with a total capacity of 19.224 TEU and LOA of 399 m. Berthed Marport in May 2020.



10 X STS CRANES 41 X RTG CRANES



1.557.391 TEU was handled at Marport in 2020



As of July 2021 an accumulated grand total of

28.000.000 TEU

has been serviced at Marport since the terminals' launch in 1996



1.5 K slot capacity
2.3 M Is Marport's annual
throughput capacity

Is Marport's ground

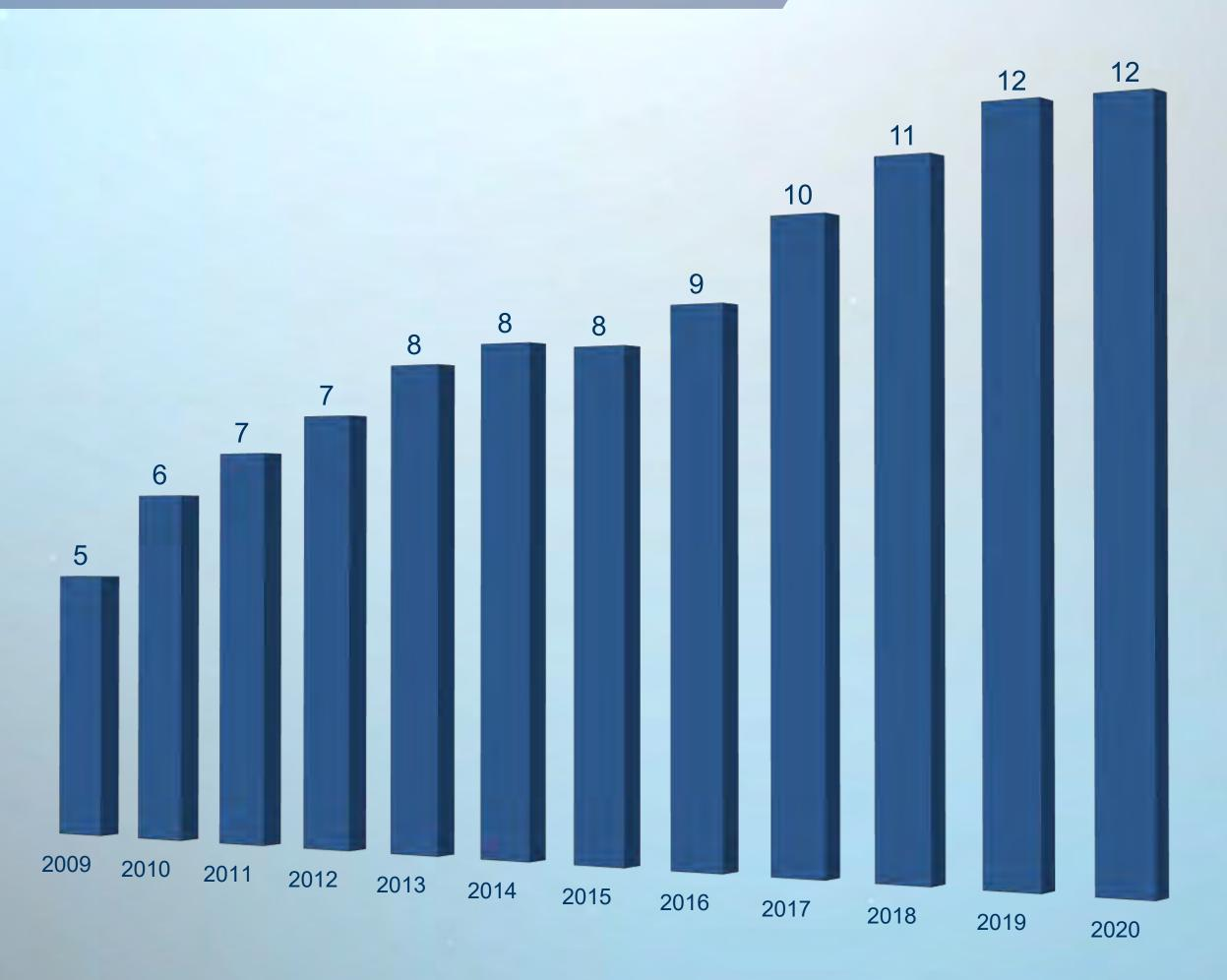








Throughput Performance



Turkey (TEU) Million





Why / What is being a Hub?

Turkey is one of the most important country among for global deepsea trade such as air and land transportation. In the future, transportation trade ratio will railway increase regarding with the BRI project (Belt and Road Initiative).





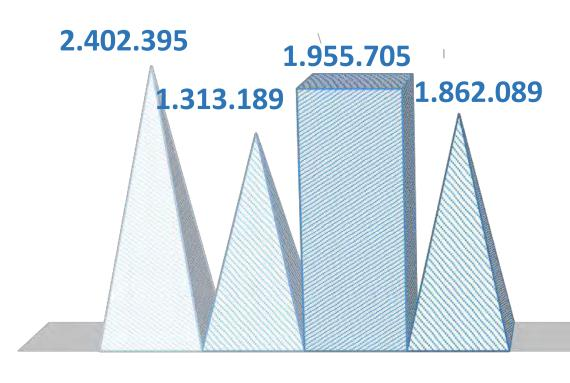
- Geographical Position
- Know-How / Knowlegde
- Straits
- Global Trade Corridor for Asia and Europe
- Potential of Market
- Capacity





Turkey's Container Volume 2018-2020



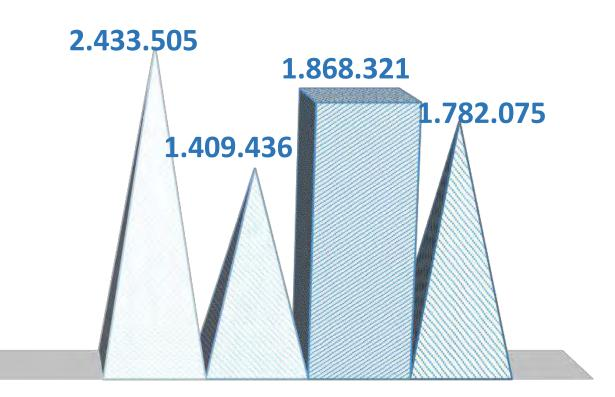




According to Turkish Ports Association data in 2019 and 2020, container port volume are 11.65 and 11.67 million/teu in Turkey respectively. Total performance has increased by 5,6% from 2018 to 2020.



🔄 Import 🔄 Transhipment 🔄 Empty



2.433.505

Units Loaded in Total

1.409.43

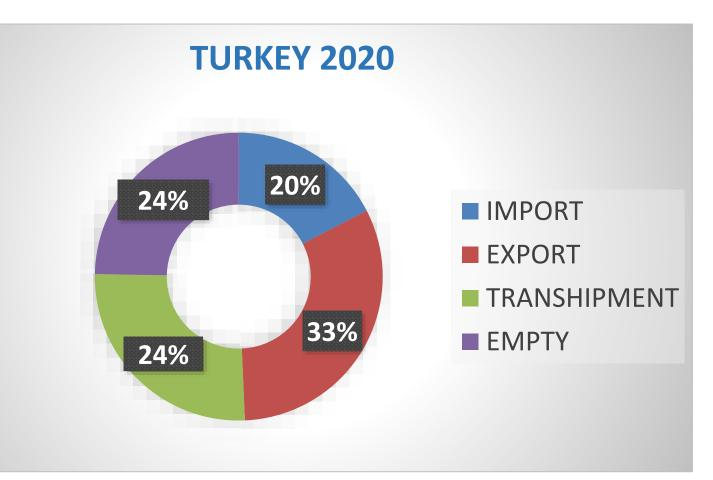
Units Discharged in Total

1.868.321

Transhipment Handled in Total

1.782.075

Empty Container Handled in Total

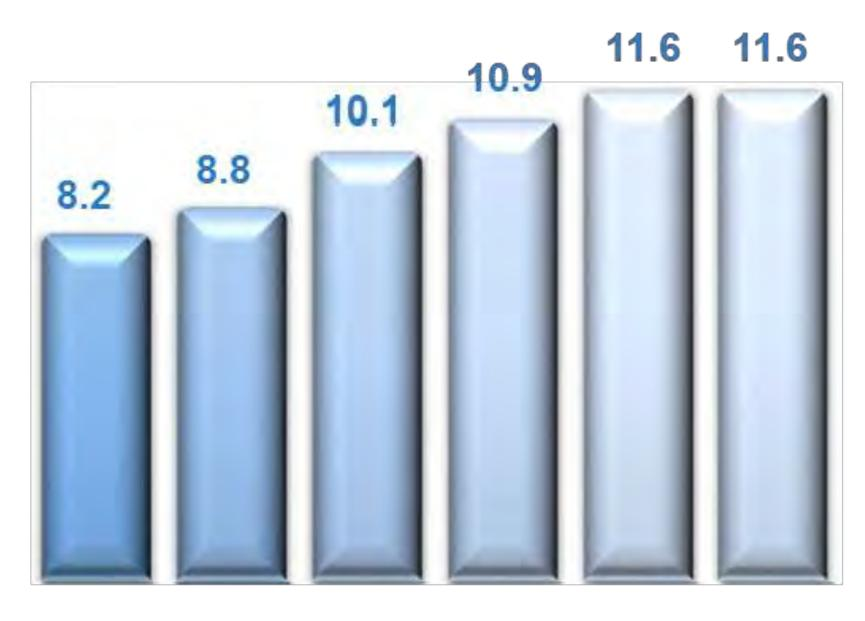


2020



Transhipment Volume of Turkey 2015-2020

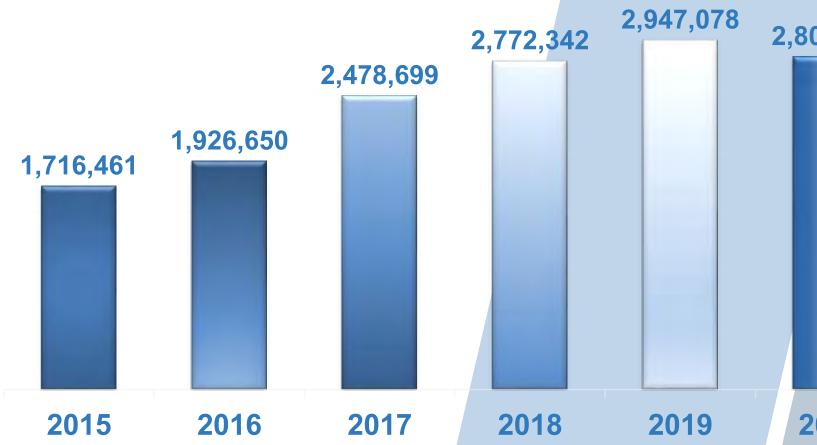
Turkey's Total Performance – Years/Teu



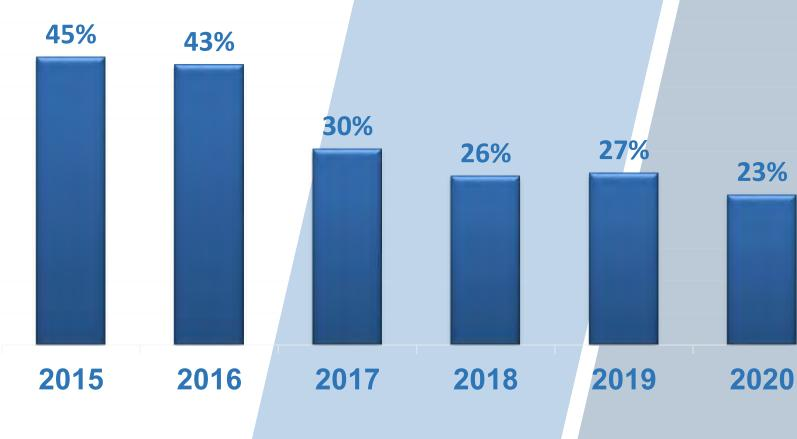
2015 2016 2017 2018 2019 2020




Turkey's Transhipment Volume - Years/Teu



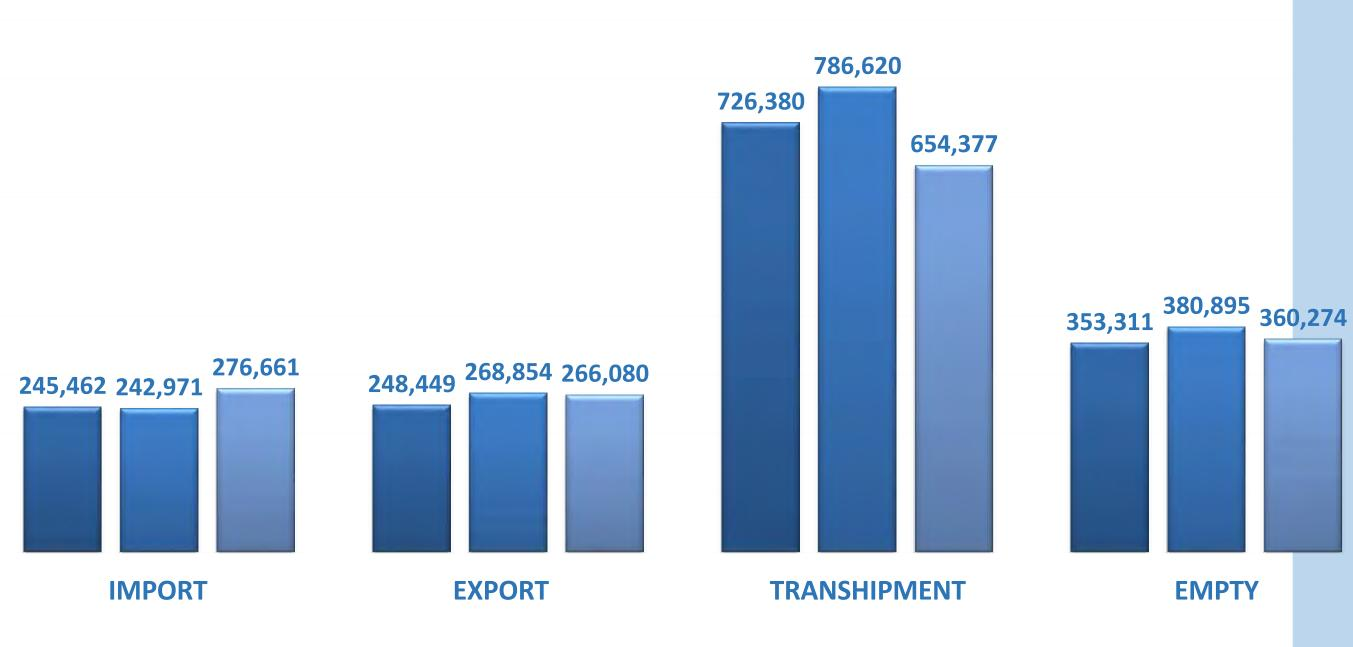
Marport's Transhipment Share in Turkey





Marport's Figures 2018-2020

Marport's Throughput - Last 3 years /Teu



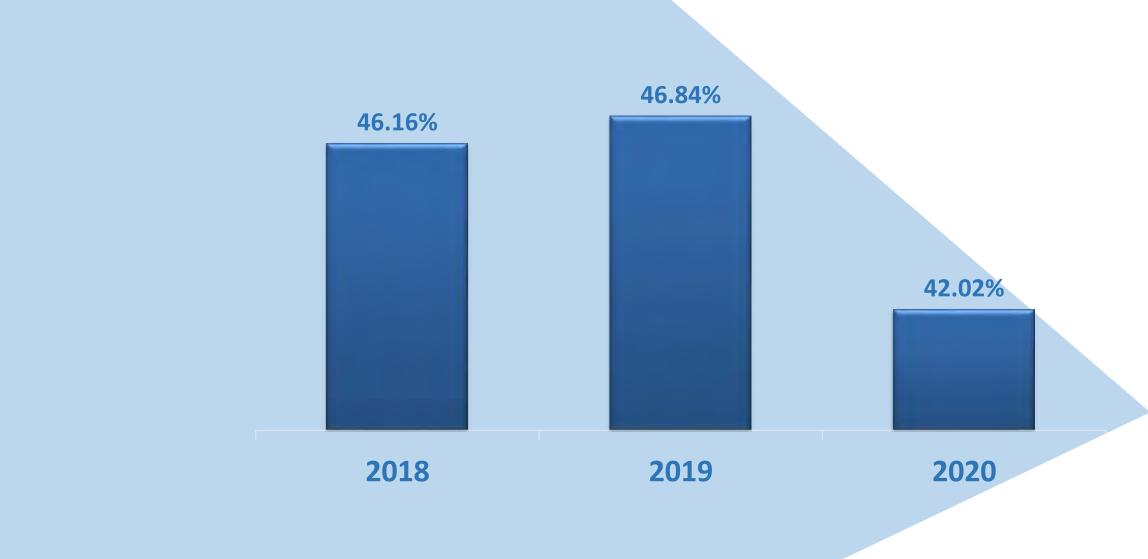
Marport Terminal Operator has the largest throughput performance capacity in last ten years. The terminal has handled 1.557 million/teu in 2020. According to 2020 data, terminal has 13,3% market share in Turkey, 54% in Ambarli and 24% in Marmara Region.



2018 contributed with an amount of 1.575 Million Teu. It covers 14,2% of container

market in Turkey.

Transhipment's Share in Marport's Throughput - TEU

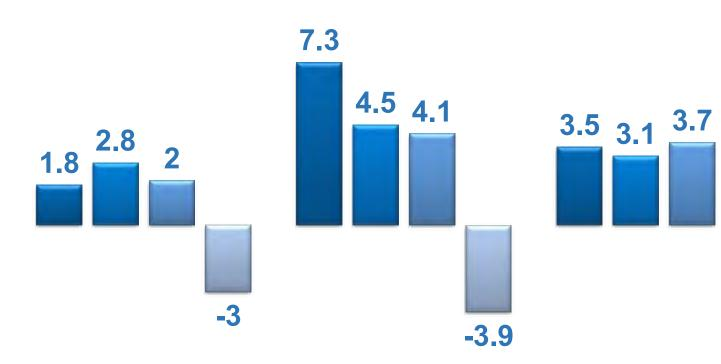


MARPORT TERMINAL OPERATORS S.A. 2019 contributed with an amount of 1.679 Million Teu. It covers 14,4% of container market in Turkey.



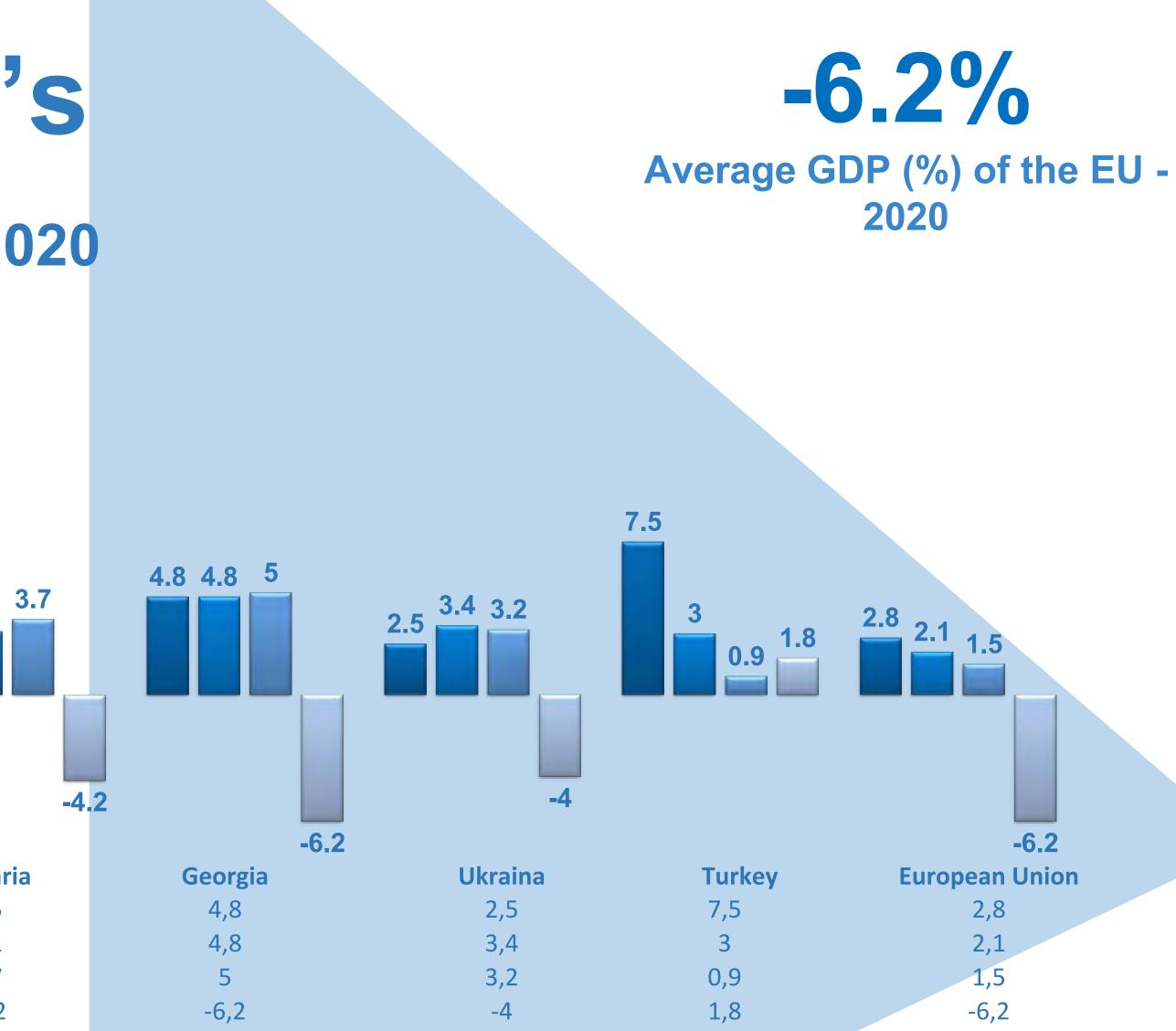


Turkey vs Black Sea's GDP Growth (%) 2017-2020



	Russia	Romania	Bulgari
2017	1,8	7,3	3,5
2018	2,8	4,5	3,1
2019	2	4,1	3,7
2020	-3	-3,9	-4,2





MARPORT

BLACK SEA PORTS AND Shipping 2021

ARKAS

MARPORT GATE OF THE CITY JULY 2021 Mr. Fatih YILMAZKARASU Trade and Customer Relations, Director

www.marport.com.tr



(8+